

## **NICARAGUA DASHBOARD**

7.05 Population million (2023)

40% living in rural areas (2023)

**75** Life expectancy at birth (2022)

\$2,270 capita, USD (2023)

#### Facts about Nicaragua's National Immunisation Programme

73%

<b>\</b>	Standing technical advisory
	group on immunisation (NITAG)

AEFI monitoring system

Line item for vaccines in budget

National Immunisation Strategy (NIS) in place

72% percentage of total expenditure on vaccines financed by government funds (2023)

percentage of total expenditure on routine immunisation financed by government funds (2023)

# Antigens on the National Vaccination Schedule

- DTwP-Hib-HepB
- MMR
- PCV
- IPV
- OPV
- RV1
- BCG
- YF

linkedimmunisation.org Updated September 2024



### NICARAGUA DASHBOARD

2021

Year of transition from Gavi support

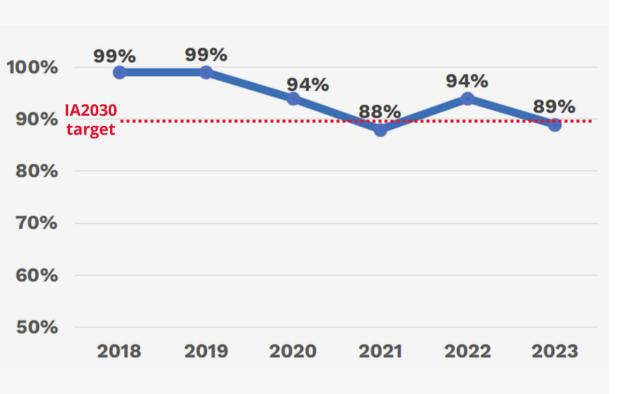
14,000

# underimmunised children (2023)

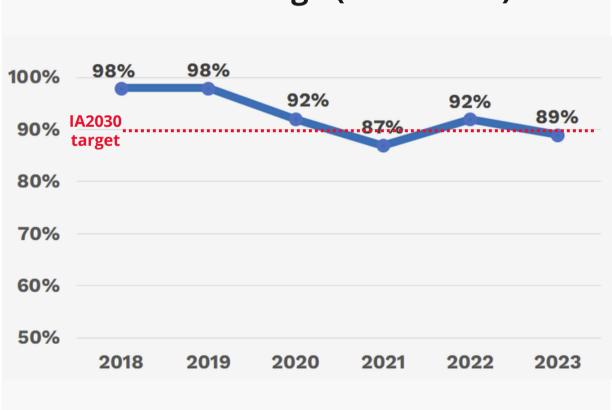
90%

districts with DTP3 coverage greater than or equal to 80% (2023)



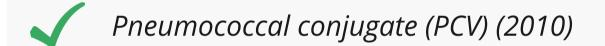


#### **DTP3 Coverage (since 2018)**



#### **New Vaccines Introduced**







#### **Coverage of New Vaccines (2023)**

**78%** Human papillomavirus (HPV)

**90%** Pneumococcal conjugate (PCV)

**90%** Rotavirus

# Zero-dose estimate for 2023 was 11%



DTP3 dropout rate for 2023 was 0%

linkedimmunisation.org

**Updated September 2024** 

# **DEFINITIONS AND SOURCES**

Indicator	Source	Definition
Population	<u>World Bank</u>	
Population living in rural areas	<u>World Bank</u>	
Life expectancy at birth	<u>World Bank</u>	
GNI per capita	<u>World Bank</u>	
Standing technical advisory group on immunisation (NITAG)	WHO/UNICEF Joint Reporting Form on Immunization (JRF)	
AEFI monitoring system	WHO/UNICEF Joint Reporting Form on Immunization (JRF)	
Line items for vaccines in budget	WHO/UNICEF Joint Reporting Form on Immunization (JRF)	
National Immunisation Strategy (NIS) in place	WHO/UNICEF Joint Reporting Form on Immunization (JRF)	
Total expenditure on vaccines financed by government funds	WHO/UNICEF Joint Reporting Form on Immunization (JRF)	
Total expenditure on routine immunisation financed by government funds	WHO/UNICEF Joint Reporting Form on Immunization (JRF)	
Antigens on the national vaccination schedule	WHO/UNICEF Joint Reporting Form on Immunization (JRF)	
Year of transition from Gavi support	As reported by Gavi	
# under-immunised children	WHO/UNICEF Estimates of National Immunisation Coverage (WUENIC)	"Underimmunised" is defined as not having received all three doses of DTP
Districts with DTP3 coverage at or below 80%	WHO/UNICEF Joint Reporting Form on Immunization (JRF)	
DTP1 and DTP3 coverage	WHO/UNICEF Estimates of National Immunisation Coverage (WUENIC)	
DTP1 to DTP3 dropout rate	WHO/UNICEF Estimates of National Immunisation Coverage (WUENIC)	
New vaccines introduced	WHO/UNICEF Joint Reporting Form on Immunization (JRF)	
Coverage of new vaccines	WHO/UNICEF Estimates of National Immunisation Coverage (WUENIC)	Defined as target population final dose coverage Note: IA2030 measures global progress against <b>goal of 90% coverage</b> of full course for all vaccines
Zero-dose estimate	As reported by Gavi	Defined as children who don't receive a single dose of diphtheria, tetanus and pertussis-containing vaccine Uses DTP0 as a proxy measure for zero-dose children (100 less DTP1 coverage)

linkedimmunisation.org