


Islamic Republic of Pakistan

LNCT Network-Wide Meeting

Tangerang, Indonesia, July 2019



BILL& MELINDA GATES foundation

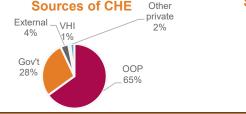


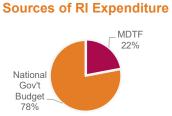
III. Sources of Health Expenditure

Year of data: 2016

CHE per capita: US\$40

Domestic General Government Health Expenditure as % of General Government Expenditure: 4% % of Domestic General Government Health Expenditure spent on immunization: 50%

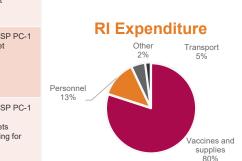




IV. Routine Immunization Budget

Line Item	Budget Source(s)	Total Expenditure (from all	
Vaccine supply & logistics	 Budget Allocated in National in NISP PC-1 of EPI Gavi grant 	sources) on routine immunization: \$72 million	
Service Delivery	Subnat'l health budget	RI Budget per Surviving Infant: \$112.04	
Advocacy & Communication	 Donor basket funding to National and Provincial level District government budgets 	% of RI costs financed by gov't: 45%	
Monitoring & Disease Surveillance	 National Budget in NISP PC-1 Gavi grants Subnat'l donor basket 		
Program Management	National Budget in NISP PC-1 Subnat'l health budget	Cther Transport	
	• Gavi grants	Personnel	
Shared Health Systems Costs	 National Budget in NISP PC-1 Gavi grants Subnat'l health budgets Results based financing for staff incentives 	Vaccines supplie 80%	

Expenditure (from all ces) on routine



Ask me how: Pakistan developed and implemented its National Immunization Support Project (NISP) to consolidate its immunization funding from donors and the government in a Multi-Donors Trust Fund.

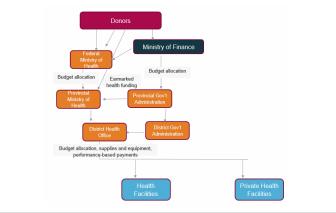
I want to know: How other countries managing vaccine procurement and Gavi cofinancing share to avoid stock out and Gavi default

VIII. Challenges

1. Delayed release of funds by the Ministry of Finance at National and Provincial level 2. Increasing Gavi share of the vaccine and new introduction of vaccines in RI 3. Pool procurement of vaccine after the devolution of Ministry of Health 4. Lack of governance and accountability

V. Funding Flows for Immunization

Gav



VI. Budget Allocation Process

Fund	Responsible Authority/ies	Allocation Guidance and Process	Key Bottlenecks
MOH budget	EPI Program	As per PC-1	Delayed releases
Donor support to national level	EPI Program and Technical Partners	NISP (MTDF), Grant Proposals	Planning and Implementation
Provincial health budgets	Provincial EPI	As per PC-1	Delayed releases
District donor health basket	N/A		
District government budget	DHO/District Government	Provided by Provincial EPI/MoH	Poor implementation
Immunization fund	EPI (National and Provincial)	As per National and Provincial PC-1	Fund flow system

VII. Identification of Gaps						
Line item	Budget 2020	Funding Gap	Potential Budget Sources			
Vaccines & injection supplies	9,710,690,484	2,000,000,000	PC-1			
Personnel	100,000,000	Nil	PC-1s			
Transport	30,000,000	0	PC-1			
TOTAL	9,810,720,484	2,000,000,000				